Registration Directions

Fees

Members --> \$60 Registration Fee + \$120 Account Fee

Non-Members --> \$60 Registration Fee + \$160 Account Fee

Year Round swimmers (September – July) --> \$60 Registration Fee ONLY

IMPORTANT -- Refer back to this page for detailed instructions on completing the registration *after* clicking the link below.

Summer 2022 Registration

STEP 1: (This is to create your TeamUnify & your Sports Engine Accounts and pay the \$60 Registration Fee)

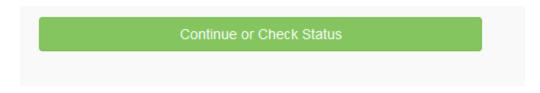
If you have a TeamUnify Account, please sign in FIRST.



(You may need to click on the Registration link again.)

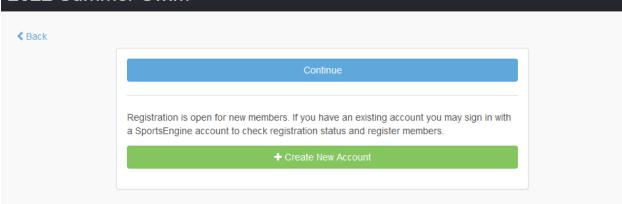
Scroll to the bottom

Click Green Button at the Bottom "Continue or Check Status"



Next Screen looks like this:

2022 Summer Swim

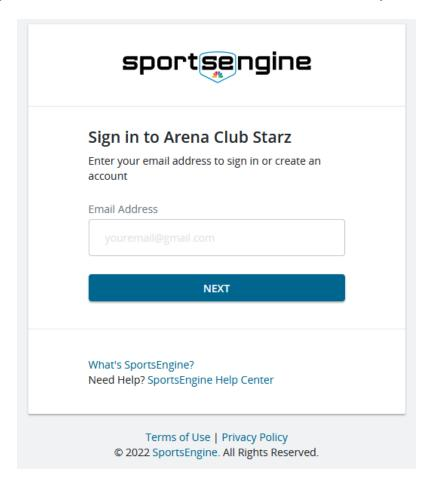


If the BLUE "Continue" works, then you are already logged into SportsEngine.

If it does NOT work, then your will need to click the GREEN Button "+Create New Account"

CREATE NEW ACCOUNT:

After you click on the GREEN Button "+ Create New Account", you will see this:

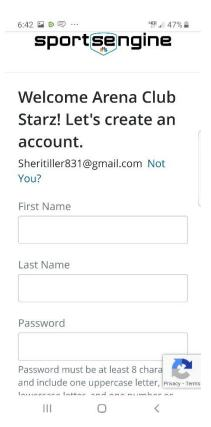


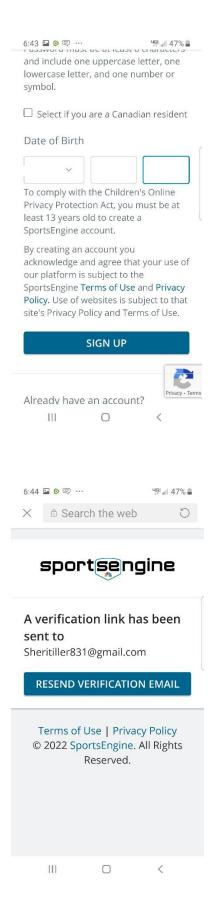
Enter your email address to sign in or create an account

Click Blue Button "NEXT"

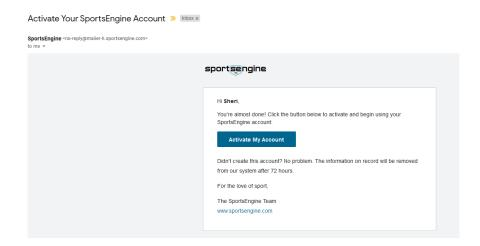
If you **have** a SportsEngine Account, Enter your password here. Then you will be able to click on each of your swimmer, as well as add a member. Verify all the information.

If you do NOT have a SportsEngine Account, you will need to do that here. So, complete the SportsEngine information –see below



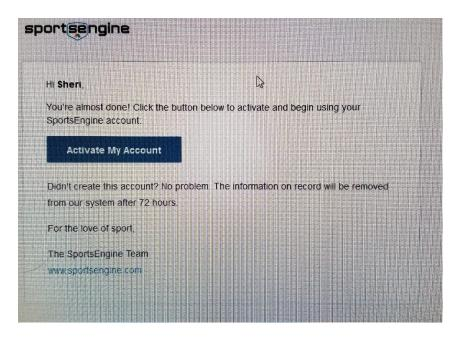


** CHECK your email



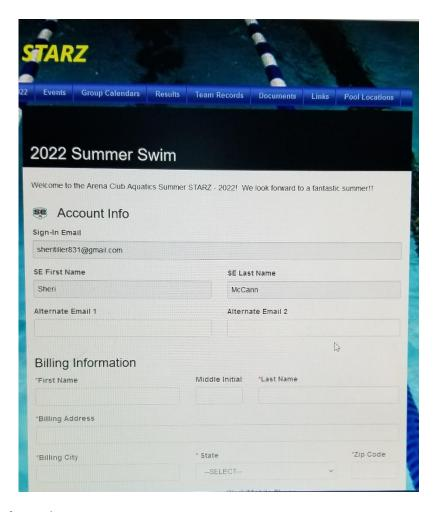
From this email, Click on Blue Button "Activate My Account"

You will be directed to the SportsEnging Activation page—see below pic.



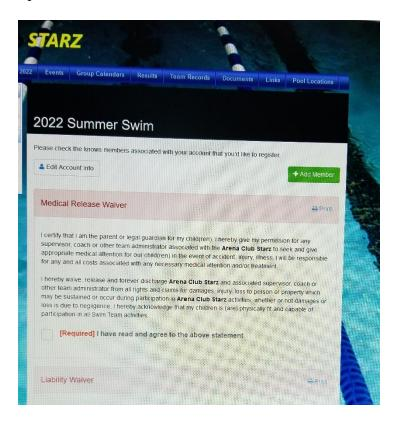
Click the Blue Button "Activate My Account"

Now, you should be at the STARZ Registration / Account Info page—see below pic.



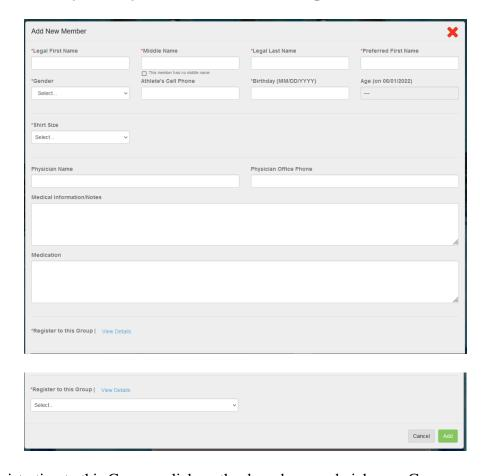
Complete all information

Next Page—see pic below



Click on Green Button "+Add Member"

Here is where you add your swimmer – see below pic



*Registration to this Group – click on the drop down and pick your Group



Then, Click Green Button "Add"

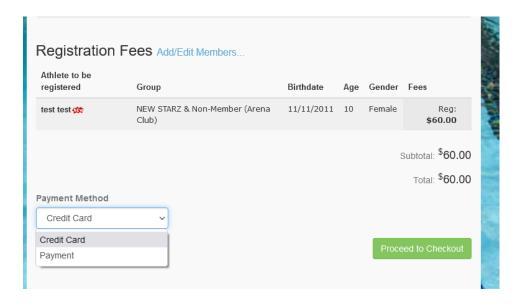
NOTE: If you already had an account and are logged in, you will just need to verify the information of your swimmer.

Read through Policies, then check the box for each policy that you have read through:

- Medical Release Waiver
- Liability Waiver
- Photography Policy
- STARZ Handbook 2022

Click "Continue" (Green button at the bottom)

(If you need to add a swimmer, you can do that at this time.)



Under Payment Method, click on the drop down

Credit Card (if you want to pay the Registration Fee NOW)

Payment (if you want to be billed)

Click Green Button "Proceed to Check out"

NOTE: This is for the \$60 per swimmer REGISTRATION FEE ONLY

(You will see the Billing Details here. This is where you will add your Credit Card information.)

Click the Green Button "Submit Registration"

(You may need to Sign In again to access your account.)

Your Swimmer(s) is/are now Registered. You should receive an email confirmation.

STEP 2: AFTER you receive an email indicating that the Arena Club Front Desk has your paperwork, THEN visit the Front Desk at Arena Club to Pay the Account Fee

Once at the Arena Club Front Desk, let them know that you have registered your swimmer(s) for Summer STARZ Swim Team and have received an email that your paperwork is at the Front Desk.

- Members will pay \$120 PER SWIMMER Account Fee to the Arena Club
- Non-Members will pay \$160 PER SWIMMER Account Fee to the Arena Club

Once your Account Fee is Paid to the Arena Club, the Team Admin will be notified.

Then you are set.

Check the STARZ website frequently for all updates.

We look forward to having you return with or join the **Arena Club Starz** and are excited for another great season!

If you have any questions, please reply to this email.

Here's to a FUN Summer 2022!

Registration DATES:

Returning STARZ Swimmers -- OPENS --> Monday, 3/21/2022

New STARZ (but year-round with ACA) Swimmers -- OPENS -> Friday, 4/1/2022

New STARZ Swimmers – OPENS --> Friday, 4/1/2022